



Product Typical Feature

- ◆ High baud rate of up to 100Kbps
- ◆ Integrated isolated DC-DC converter
- ◆ Bus Protection
- ◆ Two-port isolation test voltage 3.75kVAC
- ◆ Operating ambient temperature range: -40°C to +85°C
- ♦ The bus supports maximum 256 nodes



Test Condition: Unless otherwise specified, data in the datasheet should be tested under the conditions of inputting nominal voltage, pure resistance rated load and Ta=25℃.

Application Field

RS485-3V3LSA/ RS485-05LSA Series are transceiver isolation module with integrated power isolation, electrical isolation, and RS485 interface bus protector; The traditional isolation RS485 circuit uses a piece of power isolation module and RS485 transceiver chip to realize the application. Now only a RS485 transceiver module could realize the functions. Simplify the customers on the isolation requirements of the design; Products can be easily embedded in the user equipment, achieve function of RS485 network connection.

Typical Product List

Part No	Input Voltage Range (VDC)
RS485-3V3LSA	3.15V-3.45V
RS485-05LSA	4.75V-5.25V

Input Specification

Item		Operating Condition		Value
	Static	Products Powered on,	RS485-3V3LSA	≤50mA
Dower Input	Current	no communication	RS485-05LSA	≤40mA
Power Input	Send	100Kbps square wave	RS485-3V3LSA	≤100mA
	Current	communication	RS485-05LSA	≤80mA
Single Input		RS485-3V3LSA RS485-05LSA		Compatible with +3.3V UART interface
	Series Interface			only
				Compatible with +5V UART interface
		Ko-	400-00L3A	only
	Pin Current			I _{TXD} ≤2mA; I _{RXD} ≤2mA; I _{CON} ≤2mA

Bus Interface

Item		Value
Output	RS485 Bus interface	Standard RS485 interface, Α、B bus built in 5.1KΩ of the pull-down
Output	R5485 Bus Interface	resistor

Transmission Specifications

Item	Value
Transmission Rate	100Kbps Max





Handoff Delay	≤30us					
Number of Nodes	The bus supports max	The bus supports maximum 256 nodes				
Transceiver Control	Contrary to common RS485 transceiver control level					
	Control	Input Output				
	CON	TXD	Α	В	Line State	
Send Status	0	1	1	0	Normal	
	0	0	0	1	Normal	
Receive Status	Control	Input	Output			
	CON	A-B	RXD			
	1	≥0.2V	1			
	1	≤-0.2V	0			
General Specifications						
Item	Operating Conditions			Value		
Electric Isolation		Two-term	minal isolation(input and output are mutually isolated)			
Isolation Voltage	Lead current≤5mA, humidity≤95%, Test for 60S	3.75kVAC				
Operating Temperature		-40°C to +85°C				
Transportation and Shortage Temperature			-55°C to +105°C			

Electric Isolation Two-terminal isolation(input and output are mutually isolated) Lead current≤5mA, humidity≤95%, Test for 60S		l .	
Isolation Voltage humidity≤95%, Test for 60S Operating Temperature -40°C to +85°C Transportation and Shortage Temperature -55°C to +105°C Operating Humidity 10% - 90% Max.Operating Temperature for Casing EN60950 Safety Class EN60950 Safety Class CLASS III Application Environment The presence of dust, fierce vibration, impulsion and corrosive gas may	Electric Isolation		Two-terminal isolation(input and output are mutually isolated)
Transportation and Shortage Temperature Operating Humidity Max.Operating Temperature for Casing Safety Class Safety Certification Safety Class CLASS III The presence of dust, fierce vibration, impulsion and corrosive gas may	Isolation Voltage	humidity≤95%,	3.75kVAC
Temperature Operating Humidity Max.Operating Temperature for Casing Safety Class Safety Certification Safety Class Application Environment Coperating Humidity 10% - 90% 25°C (Typ) EN60950 EN60950 CLASS III The presence of dust, fierce vibration, impulsion and corrosive gas may	Operating Temperature		-40°C to +85°C
Max.Operating Temperature for Casing 25℃ (Typ) Safety Class EN60950 Safety Certification EN60950 Safety Class CLASS III Application Environment The presence of dust, fierce vibration, impulsion and corrosive gas may			-55°C to +105°C
Casing Safety Class EN60950 Safety Certification EN60950 Safety Class CLASS III The presence of dust, fierce vibration, impulsion and corrosive gas may	Operating Humidity		10% - 90%
Safety Certification EN60950 Safety Class CLASS III Application Environment The presence of dust, fierce vibration, impulsion and corrosive gas may			25 ℃ (Typ)
Safety Class CLASS III Application Environment The presence of dust, fierce vibration, impulsion and corrosive gas may	Safety Class		EN60950
Application Environment The presence of dust, fierce vibration, impulsion and corrosive gas may	Safety Certification		EN60950
Application Environment	Safety Class		CLASS III
	Application Environment		The presence of dust, fierce vibration, impulsion and corrosive gas may cause damage to the product

Cer	aaaif	001	ions
			1101115

Item	Sub	Test Certification	Class
EMI	CE	CISPR22/EN55032	CLASS A (see recommended circuit photo ②)
EIVII	RE	CISPR22/EN55032	CLASS A (see recommended circuit photo ②)
	ESD IEC/EN61000-4-2		Contact ±4KV Perf.Criteria B
EMS	FFT	IEC/EN61000-4-4	Power supply port ±2KV Perf.Criteria B (see recommended circuit photo 1)
	EFT IEC/EN6	IEC/EN61000-4-4	Signal supply port ±1KV Perf.Criteria B (see recommended circuit photo 1)





	Surge	IEC/EN61000-4-5	Power supply port ±1KV(line to line) (see recommended circuit photo ②) Signal supply port ±0.25KV(line to line) / ±0.5KV(line to ground) (see recommended circuit photo 1) Signal supply port ±0.5KV(line to line) / ±1KV(line to ground) (see recommended circuit photo 1) Signal supply port ±1KV(line to line) / ±2KV(line to ground) (see recommended circuit photo 1) Signal supply port ±2KV(line to line) / ±4KV(line to ground) (see recommended circuit photo 1) Signal supply port ±4KV(line to line) / ±6KV(line to ground) (see recommended circuit photo 1)
--	-------	-----------------	---

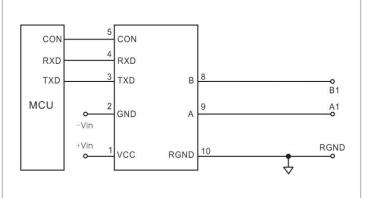
Design Reference

1. Typical Application:

RS485 transceiver module built-in 5.1K pull-down resistance, typical application RS485 is as shown in the photo;

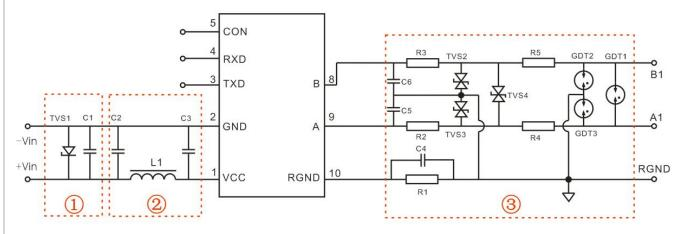
RS485-05LSA module need to use the 5V power supply, the matching level is 5V, not be suitable for 3.3V system level;

RS485-3V3LSA module need to use the 3.3V power supply, the matching level is 3.3V, not be suitable for 5V system level;





2. Recommended Circuit:



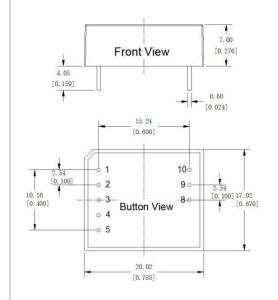
Recommended Parameter:

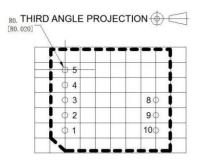
Component	RS485-3V3HSA		RS485-05HSA		
C1	220uF/10V (Electi		trolytic capacitor)		
TVS1	SMCJ5.0A		SMCJ6.5A		
C2、C3		1uF	F/50V		
L		10	0uH		
C5/C6	100pF		F/100V		
C4	1nF/		-/2KW		
R1		11/	Λ Ω		
TVS2、TVS3,TVS4	SMBJ		BJ15CA		
R4/R5	1		Wire-wound resistor 10Ω/2W		10Ω/2W
R2/R3	Wire-wound Wire-wound resistor 10Ω/1W resistor 10Ω/2W			1	
GDT1/GDT2/GDT3	1		G30-A90X	S30-A90X	S50-A90X

/



Dimension





Note: Grid: 2.54*2.54mm

Note: Unit:mm[inch]

Pin section tolerances: ±0.10mm[±0.004 inch] General tolerances: ±0.25mm[±0.010inch]

Pin-Out					
Pin	Name	Function			
1	VCC	Input Power +			
2	GND	GND			
3	TXD	Send Pin			
4	RXD	Receiving Pin			
5	CON	Send & Receiving Control			
5	CON	Pin			
8	В	RS485H B Pin			
9	Α	RS485H A Pin			
10	RGND	Isolation Power RGND			

Package Code	20X17X7mm	0.787X0.669X0.276inch
--------------	-----------	-----------------------

Design Reference

- 1. The product should be used under the specification range,hot Hot-swap is not supported, otherwise it will cause permanent damage to it;
- 2. RS485-05LSA will not support 3.3V system levels, RS485-3V3LSA will not support 5V level;
- 3. If the product worked beyond the load range or below the minimum load, we cannot ensure that the performance of product is in accordance with all the indexes in this manual;
- 4. Unless otherwise specified, data in this datasheet should be tested under conditions of Ta=25℃, humidity<75% when inputting nominal voltage and outputting rated load(pure resistance load);
- 5. All index testing methods in this datasheet are based on our Company's corporate standards;
- 6. We can provide customized product service;
- 7. The product specification may be changed at any time without prior notice.